Beatriz González

(Bucaramanga, 1938)

Colombian painter, sculptor, critic, curator and art historian

the anonymous quote "art tells what history cannot".

It was her experience of La Violencia (the violence) during the 1940s and '50s that inspired Colombian artist Beatriz González to build evidence and comment on the corruption of the Colombian government. González began to draw inspiration from the mass media in the 1960s, and over the years amassed a huge number of newspaper clippings that she returns to repeatedly. Like Golub and Spero, González has employed the strategy of repetition, for example with her series of drawings of the former president Julio César Turbay (1978-84), who she transforms into a symbol of corruption. Las Delicias (1998) is a series of drawings of weeping figures: the grieving parents of sons who were kidnapped by EARC, the Revolutionary Armed Forces of Colombia, a guerrilla movement involved in the Colombian armed conflict that lasted from 1964 to 2017. Gonzalez is not interested in the particulars of their appearance. She has stripped out all superfluous visual information, and focussed on the head and shoulders, which are presented face on, using sketchy, downturned lines of charcoal to emphasise the dejection of her subjects.



Beatriz Gonzillez Las Delicias 4, 1998 Chascoal on paper, 32.2 x 31.8 cm



Beatriz Genzález Las Dellefas 5, 1998 Charceal en paper, 33 x 31.5 cm






Beatriz González Las Delicias 6, 1998 Chascoal on paper, 46.8 x 32.3 cm

Beatriz Genzález Las Debrias 7, 1998 Charceal on paper, 46.7 x 31.7 cm




Beatriz Gonzilez Las Delicias 3, 1998 Charcoal on paper, 29,7 x 42 cm




Les subiés de ligent (The Siga Solides 16, 1985)



The Suicide of the Sisga. 1965



Reworking of 'The Last Supper' 'This is how our Art History reaches us' González





Interior Decoration 1981



Beatriz González. Los papagayos, 1987. Oil on paper. 29 1/2 x 78 inches.



Beatriz González. Villa María, 1985. Enamel on pottery. 38 9/16 x 7 13/16 x 7 13/16 inches.

Many thanks, few dramas

Choose your content

IGELLISSIM/

Continuous Line - Reduction and spaces

Choosing Colour Palettes I chose two swimming costumes and used their colours as a palette

For one minute draw from the photo you have chosen. Do not take you pencil from the paper. This is called continuous line Drawing. You can repeat this process until you have some defining lines That you want to keep.

You can colour on your continuous line drawing or make a new outline for your colours.

You can use any colouring tool or medium.

Paint, crayon or felt tips.....

